

# DISADVANTAGED AREAS POLICY PROPOSAL WORKING GROUP

**IL POLICY MANUAL 3.0** 

APRIL 17, 2023

#### **Policy Proposal and Rationale**

**Opportunity:** Better serve disadvantaged communities across the utility service territory, improving equity and inclusion.

**Evidence:** 1) Empower Communities research and 2) analysis from January 2023 WG meeting of AIC Small Business program data 2018-21 showing disparity.

**Proposal:** Apply NTG Ratio of 1.0 to business programs that successfully serve disadvantaged communities.

#### **Rationale:**

- Incentivizes programs to more proactively target disadvantaged communities
- Acknowledges additional Marketing Education & Outreach (ME&O)
  needed to serve these areas, including coordination with
  community partners and potential participants
- Encourages programs to meet unique customer needs

#### **Agenda**

#### 1) Defining Disadvantaged Areas

- a) High level finding from January 2023 meeting
- b) Criteria for decision
- c) Comparison of some existing approaches
  - IL Solar for All

**Environmental Indices** 

Socioeconomic Indicators

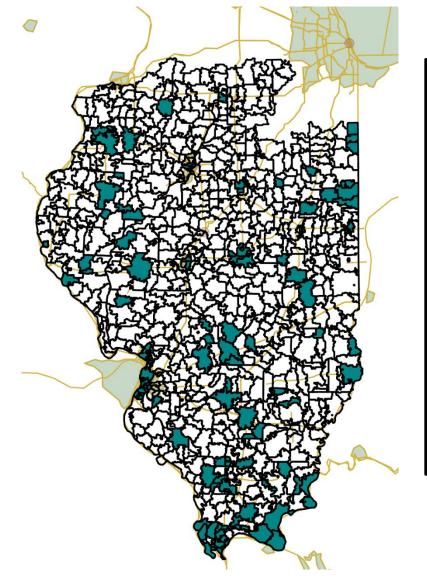
- IL R3 Communities
- Federal Climate and Economic Justice Communities
- d) Recommended method

#### 2) Eligible Business Customers

- a) By Program Type
- b) By Rate Class
- 3) Interactions of this policy with other NTG Policies



#### January 2023 AIC Analysis (Income / Diversity / Asthma)



### 80<sup>th</sup> Percentile and above for 2 or more variables: IQ, Diversity, or Asthma

	DAs	non-DAs	Total	DAs	non-DAs
Total	\$35,805	\$132,626	\$168,431	21%	79%
2018	\$4,297	\$20,345	\$24,642	17%	83%
2019	\$5,738	\$27,844	\$33,582	17%	83%
2020	\$8,939	\$30,119	\$39,058	23%	77%
2021	\$11,211	\$29,649	\$40,860	27%	73%
2022	\$5,620	\$24,669	\$30,289	19%	81%
Number of Zip Codes:	138	783	921		
Number of AIC Business Accounts:	15% 66,729 33%	136,253	202,982		
Number of Households:	408,802	956,678	1,365,480		
Number of Individuals:	1,004,836 30%	2,357,700	3,362,536		

<sup>\*</sup> Values are: Overall Electric Incentives per # of AIC Business Accounts in each zip code.

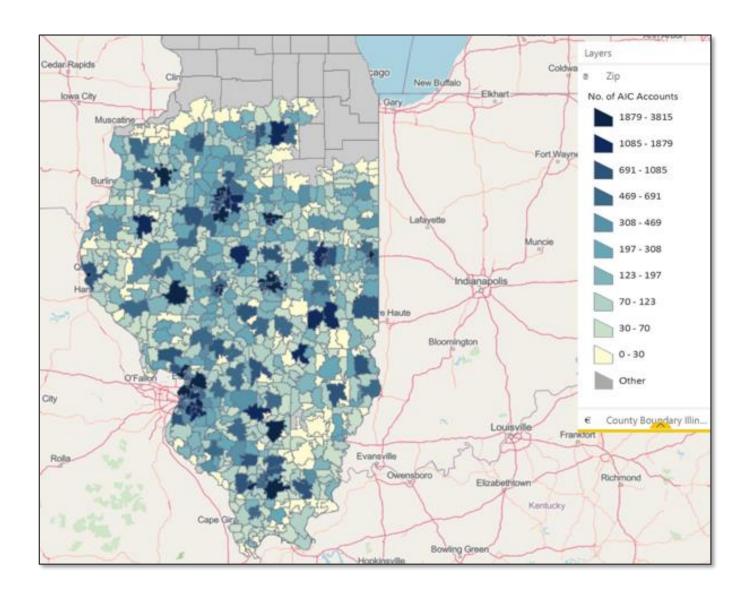


#### **Criteria for Defining Disadvantaged Areas**

- 1) An established method
- 2) Robust / Appropriate identification of the areas of need
  - a) Reliance on residential data (income, diversity, health, energy burden, etc.)
  - b) Empower Communities Study provides some guidance
    - 1. Decatur 2. Monmouth 3. East St. Louis 4. Southern Rural Counties
- 3) Well documented / Easily understood / Transparent
- 4) Continuity / Access / Adjustable / Stakeholder Engagement



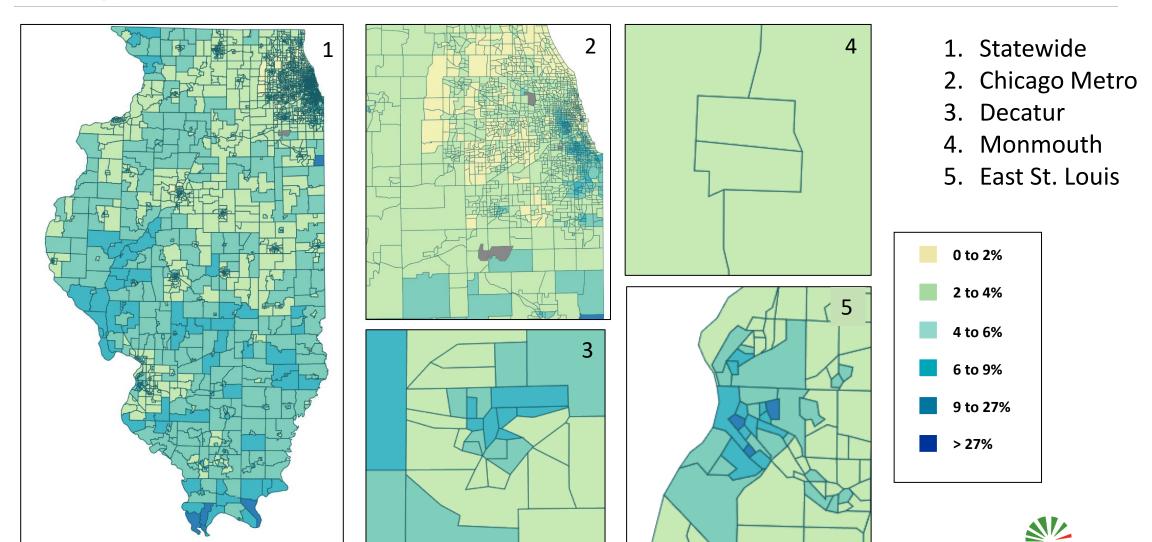
#### **AIC Business Customers**



	AIC BUSINESS ACCOUNTS
ELEC	186,367
GAS	68,503
TOTAL	202,982



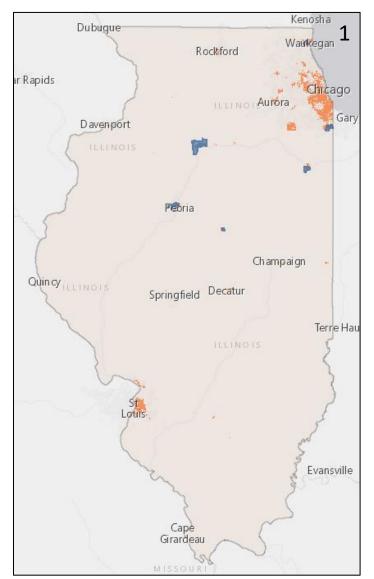
#### **Energy Burden**

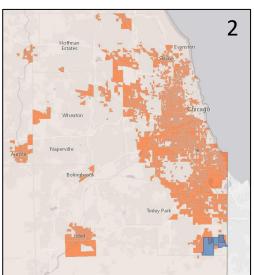


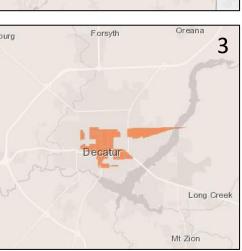
**ILLINOIS** 

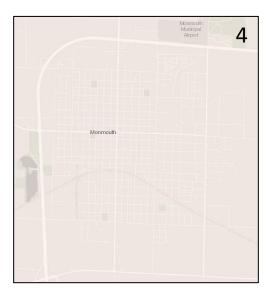
<u>Department of Energy - Low-Income Energy Affordability Data (LEAD) Tool</u>

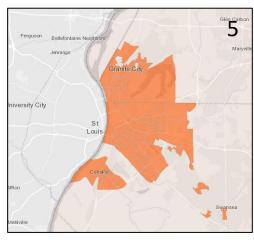
#### Illinois Solar for All - EJ Communities (Environmental Indices)



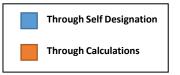












# Particulate Matter 2.5 Ozone

Die	sel l	Par	ticu	late	Ma	tter
-----	-------	-----	------	------	----	------

Air Toxics Cancer Risk

Air Toxics Respiratory HI

**Traffic Proximity** 

Lead Paint

Superfund Proximity

RMP Facility Proximity

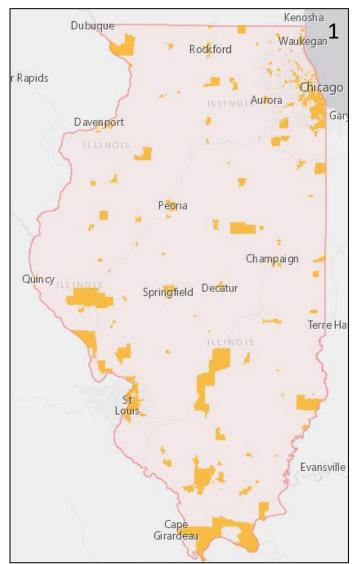
Hazardous Waste Proximity

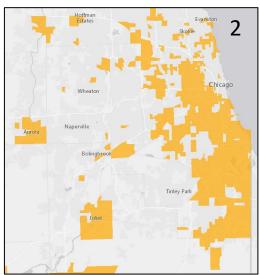
**Underground Storage Tanks** 

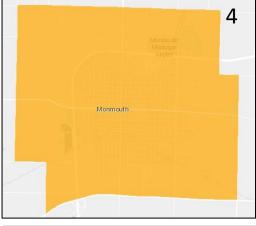
Wastewater Discharge

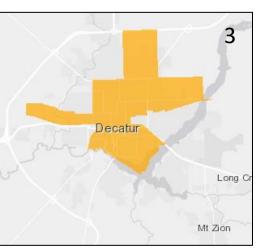


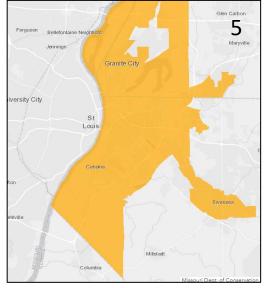
#### Illinois Solar for All – (Socioeconomic Indicators)











Demographic Index

Supplemental Demographic Index

People of Color

Low Income

Unemployment Rate

Limited English Speaking

Less Than High School Education

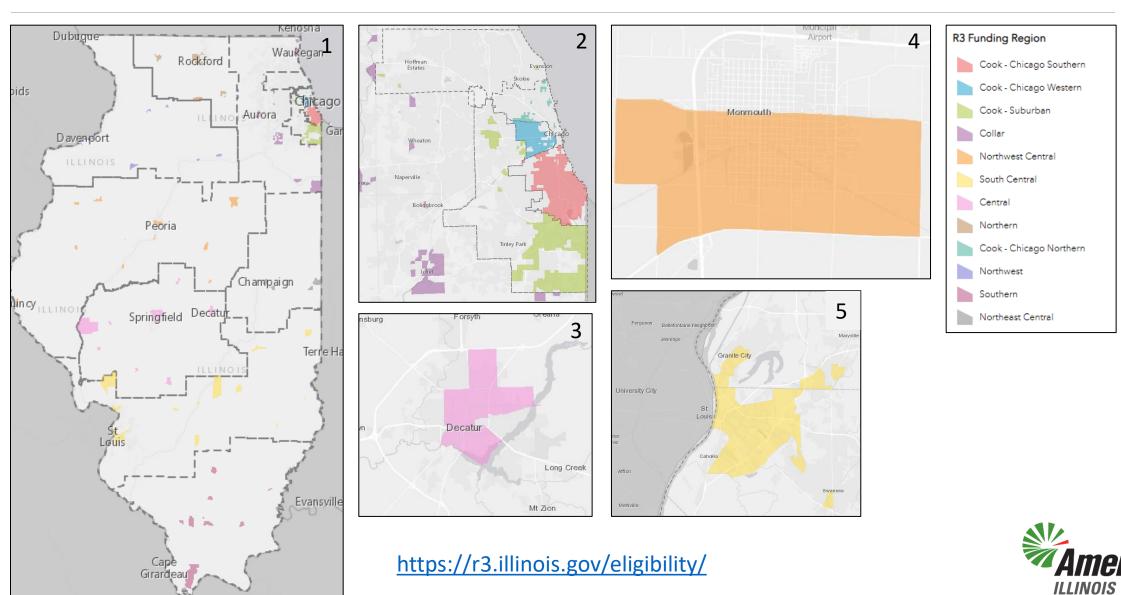
Under Age 5

Over Age 64



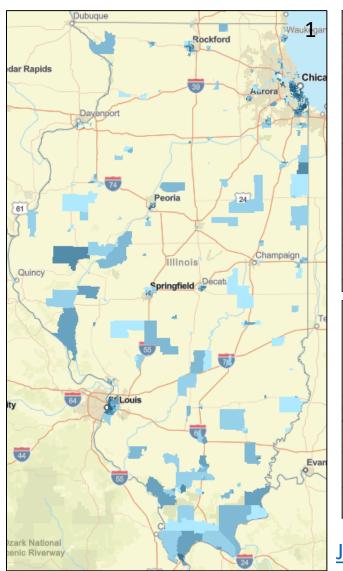


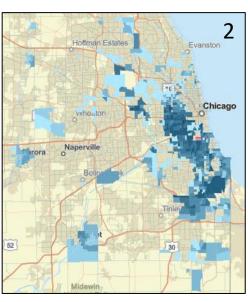
#### **Illinois R3 Communities**



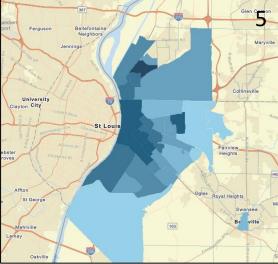


#### Federal – Climate and Economic Justice (November 2022)

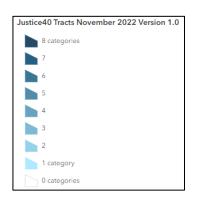








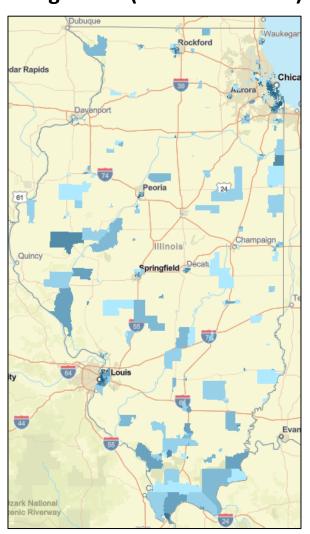






#### **Recommendation for Delineation of Disadvantaged Areas**

### Climate and Economic Justice Designation (November 2022)



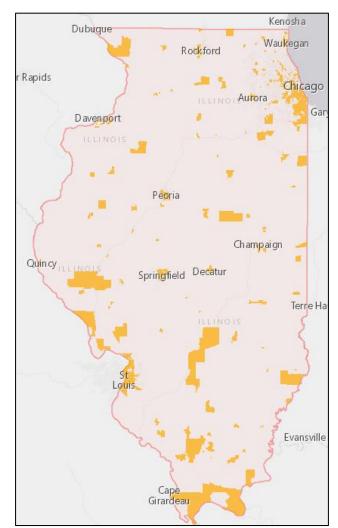
Existing Method?

Appropriate Identification of Areas of Need?

Well Documented /
Easily Understood /
Transparent

Continuity /
Access /
Adjustable /
Stakeholder Engagement

### Illinois Solar for All Socioeconomic Indicators



#### **Recommended Eligibility**

## • All Small Business Program Participants AND

- In Other Business Programs
  - DS-2 Customers
  - DS-3A Customers

AIC ELECTRIC	BUSINESS ACCOUNTS
DS-2 – Small General Delivery	168,827
DS-3A – General Delivery < 400 kW	2,848
DS-3B – General Delivery > 400 kW	1,021
DS-4 – Large General Delivery	534
DS-5 – Lighting	29,325

Examples of DS-3A Customers				
FERRUM PROPERTIES LLC	FRIENDSHIP MANOR GROUP	KROGER LP 1		
HARRISBURG MELEER REAL ESTATE	CASEYVILLE TOWNSHIP SEWER SYSTEM	HERITAGE WOODS OF CENTRALIA		
OLYMPIA SCHOOL DIST 16 DANVERS GRADE SCHOOL	IROQUOIS FEDERAL SAVINGS & LOAN	YMCA		
HOLLISTER WHITNEY ELEVATOR CO LLC	UNION CO COURT HOUSE COUNTY CLERK	NORTH BAY PRODUCE INC		
PRAIRIE CARDIOVASCULAR INC	PEORIA HOTEL OWNER LLC	PIONEER HI BRED INTERNATIONA		
CITY OF EAST ST LOUIS	KOHLS DEPARTMENT STORE	SERENITY VALLEY HLTHCARE LLC		
TOP AG COOPERATIVE INC	JERSEY COUNTY GRAIN CO	HOME DEPOT		
RLI INSURANCE CO	IL LABORERS CONT JATP	TRUMAN FLATT AND SONS		



#### **NTG** Interactions with current policies

- Income Qualified NTGR = 1.0
  - Residential Programs
  - Program/Customer based
- NTG Research by Evaluators
  - No restrictions
  - Adjustments will be required to measure NTGRs in non-DAs

There has been general consensus among Illinois stakeholders that the NTG Ratio for most Income Eligible Programs is not likely to be significantly different from 1.0, particularly where the person making the participation decision is the Low Income Customer. Therefore, Evaluators will not perform NTG research for Income Eligible Programs unless the SAG and Income Qualified Advisory Committees consensus concludes that there is value in performing the NTG research. If Evaluators propose NTG research for Income Eligible Programs, discussions will be held with SAG participants on the value in and methods for performing such research and the timing of the application of such research.

IL Policy Manual v.2.1

Effective Date: January 1, 2022



#### **Summary of Recommendations**

Delineation of Disadvantaged Areas:
 IL Solar for All –

**Socioeconomic Indicators** 

• Eligible Customers:

Small Business Program Participants
And

DS-2 and DS-3 Customers in all other Business Programs



#### **Disadvantaged Areas NTG Policy Proposal**

# Thank you. Comments / Questions / Discussion





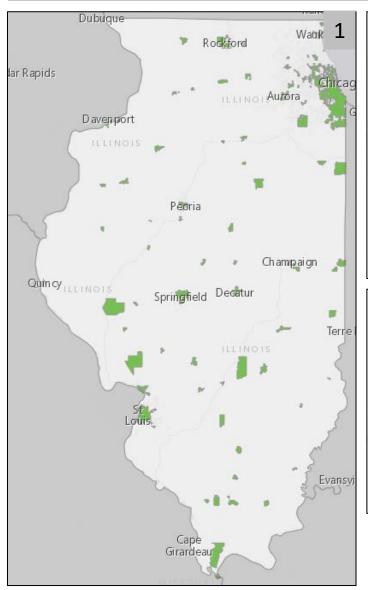
AmerenIllinois Savings.com

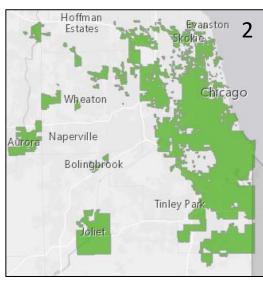
#### **Appendix**

#### **Additional Material**

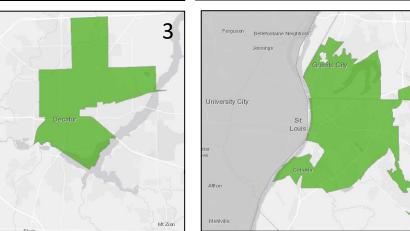


#### Illinois Equity Investment Eligible Communities (EJ + R3)









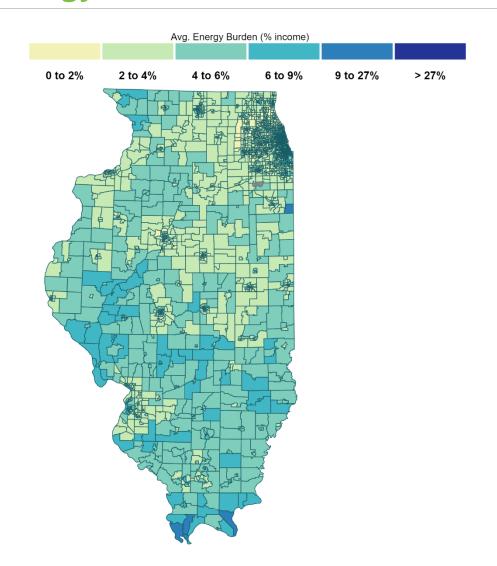
Note: Environmental Indices only of the IL Solar for All (EJ)

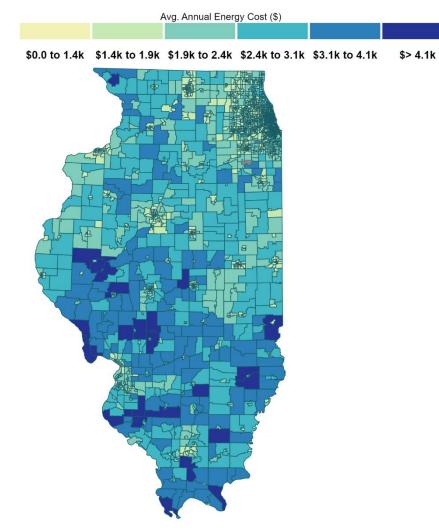
Equity Eligible (EJ + R3)





#### **Energy Burden and Costs - Illinois**







#### **Energy Burden and Costs – Chicago Metro Area**

