SAG Equity Subcommittee

December 15, 2022



Agenda

RPC recommendations related to the Demographic Tool based on input received at previous SAG Subcommittee

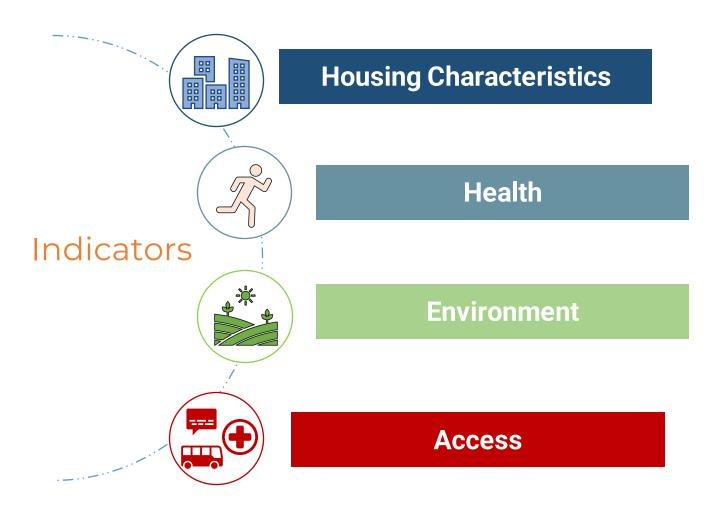
Integration of asthma rates and single/multifamily housing into the demographic tool


Agenda

RPC recommendations related to the Demographic Tool based on input received at previous SAG Subcommittee

Integration of asthma rates and single/multifamily housing into the demographic tool

Ameren Demographic Tool – New Features





Housing Characteristics



Housing Characteristics



House Age



Building Size



Units per Structure



Single/Muti Family Homes



% Homes Older Than 1978



Heating/Cooling Methods



Gross Rent (% 0f HH Income) > 35%



Housing Characteristics



House Age



Single/Muti Family Homes



Building Size



Units per Structure



% Homes Older Than 1978



Heating/Cooling Methods



Gross Rent (% 0f HH Income) > 35%



Health



Health



Air and Water Quality



Asthma Rates



Healthy Homes
Pilot



Health



Air and Water Quality



Asthma Rates



Healthy Homes
Pilot



Environment



Environment



Proximity to Freeways



Proximity to Industrial Parks



Proximity to Landfills



Proximity to CAFO's



Proximity to Generat. Facilities



Environment



Proximity to Freeways



Proximity to Industrial Parks



Proximity to Landfills



Proximity to CAFO's



Proximity to Generat. Facilities



Access



Access




Health Care Facilities Loc.



Community Serv.
Organization Loc.



CBO/CAA Service Areas



Public Transp. Routes/Bus Stops



Food Desert Areas



Internet Availability



Customer Specific Information



Access



Health Care Facilities Loc.



Community Serv.
Organization Loc.



CBO/CAA Service Areas



Public Transp.
Routes/Bus Stops



Food Desert Areas



Internet Availability



Customer Specific Information

Agenda

RPC recommendations related to the Demographic Tool based on input received at previous SAG Subcommittee

Integration of asthma rates and single/multifamily housing into the demographic tool

Demographic Tool

- Priority Index is conveyed on a scale from Low Priority (Yellow) to High Priority (Blue)
- Displays ZIP Code Tabulation Areas (ZCTA's) for Ameren IL service area
- Provides weighted slider scale for custom priorities and demographic data pop-up for each ZCTA
- Updated: Boundary layer to show the areas where Ameren does not provide gas or electric service
- New Data: Asthma Rates & Single Family / Multi-Family Housing ratios

Incorporating New Data

Asthma Rates

- The latest Asthma rates obtained recently from the CDC for 2019 data

- It includes Asthma Rates in a Zip Code (ZCTA) format
- Incorporated into the Demographic Tool

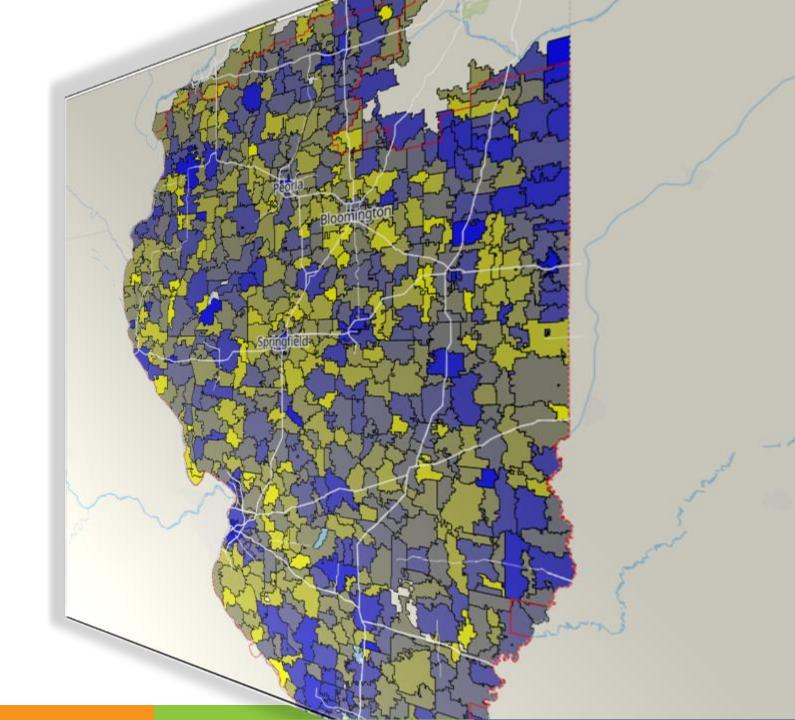
• Single Family / Multi family Homes Ratio

- Provided in Census Tract format

- 4 options for converting data from Census tract to ZCTA
- Not added to the Demographic Tool yet, waiting on decision for conversion process

Demographic Tool

Interactive Demo by Rifat Hasan



Next Steps

- Incorporate the Single/Multifamily housing indicators into the Demographic Tool
- Choosing an EJC list and incorporating it into the Demographic Tool, possibly through a custom conversion method
- Updating the conversion method used to convert Census Tracts to Zip Code Tabulation Areas (ZCTAs)